On Es-spread effects in the ionosphere connected to earthquakes

E. V. Liperovskaya¹, C.-V. Meister², O. A. Pokhotelov¹, M. Parrot³, V. V. Bogdanov⁴, and N. E. Vasil'eva¹

¹Institute for Physics of the Earth, 123995 Moscow, Russia

²High School and Science Programme Brandenburg/Potsdam, Project "Physics of Stellar and Planetary Atmospheres", 14482 Potsdam, Germany

³L.P.C.E./C.N.R.S., 3A, Avenue de la Recherche Scientifique, 45071 Orléans Cedex 2, France

⁴Inst. of Cosmophysical Research and Radio Wave Propagation, Far Eastern Branch of RAS, 684034 P-Kamchatsky, Russia

Received: 9 June 2006 - Revised: 14 August 2006 - Accepted: 14 August 2006 - Published: 22 August 2006

Abstract. In the present work, phenomena in the ionosphere are studied, which are connected with earthquakes (16 events) having a depth of less than 50 km and a magnitude *M* larger than 4. Analysed are night-time Es-spread effects using data of the vertical sounding station Petropavlovsk-Kamchatsky (φ =53.0°, λ =158.7°) from May 2004 until August 2004 registered every 15 min. It is found that the maximum distance of the earthquake from the sounding station, where pre-seismic phenomena are yet observable, depends on the magnitude of the earthquake. Further it is shown that 1–2 days before the earthquakes, in the pre-midnight hours, the appearance of Es-spread increases. With a probability of more than 0.95, this increase of Es-spread observations before midnight is not casual.

1 Introduction

Recently, in connection with earthquake preparation processes, in a series of works the Es-spread phenomenon is studied (Silina et al., 2001; Liperovsky et al., 2005). Esspread occurs as diffusivity, that means as smearing of the traces of sporadic Es-layers on ionograms of vertical sounding stations, reflecting the turbulization of the sporadic layers (Bowman, 1985; Whitehead, 1989). Es-spread is mainly observed at night, and its observation probability depends on the season and on the solar activity.

In a series of former works, it was found that Es-spread observation increases 1–3 days before an earthquake. The Es-spread decrease was analysed for earthquakes with different magnitudes larger than 4 and at different distances from the sounding station up to 600 km. All these former works took into account earthquakes of Central Asia (Liperovsky et

Correspondence to: C.-V. Meister (cvmeister@aip.de)

al., 2000, 2005; Silina et al., 2001). In the present work ionospheric effects of earthquakes with epicenters below sea are investigated and pre-seismic effects are analyzed as a function of the local time.

2 Method of analysis

In the present work earthquakes with magnitudes of M > 4.0and depths less than 50 km are studied. The investigation of such rather weak earthquakes is reasonable as the sporadic E-layers have only a distance of about $h \approx 100$ km from the surface of the earth, and the seismo-ionospheric effects are apparently stronger than in the case of the F-layer situated at an altitude of about 300 km.

The occurrence frequency of Es-spread on ionograms is analyzed, which reflects the degree of turbulization of the plasma of sporadic layers. The authors make the assumption that turbulence in the sporadic Es-layers may be caused by acoustic waves with periods of 20s to 5 min. Further, the radius R of the earthquake preparation region may be estimated using the Dobrovolsky formula, $R \ [km] \cong \exp(M)$, where M describes the magnitude of the earthquake. The Dobrovolsky formula was proposed on the basis of experimental observation of earthquake precursors at the earth's surface (see e.g. Pulinets and Boyarchuk, 2004). According to geometric considerations, weak disturbances propagating upwards from the surface of the earth can modify the ionosphere, if the dimension of the earthquake preparation region is of the order of the distance H between the surface of the earth and the E-region or larger, that means if $H \cong d \leq 2R$. Consequently, the magnitudes of the earthquakes causing an Es-layer turbulization should be larger than 4. Besides, the maximum amplitude of an acoustic disturbance propagating up into the atmosphere occurs for vertically moving disturbances. For that reason, the authors propose to study earthquakes with preparation regions which are not situated too far from the vertical sounding station. Thus, only earthquakes with distances from the sounding station of $\Delta L = L - R < 100$ km are taken into account, where L describes the distance between epicenter and sounding station. From May 2004 until August 2004, only 25 such earthquakes happened (see database http://data.emsd.iks.ru/ dbquaketxt_min/index_r.htm\#tops). Some of the events occurred on the same day, therefore, in total, 16 days with earthquakes were analysed. The according Es-spread data were all registered by the ionospheric vertical sounding station Paratunka (φ =53.0°, λ =158.7°, near Petropavlovsk-Kamchatsky) in the time interval May-August 2004 at night (20:00 LT-05:00 LT) every 15 min (37 measurements were made during one night).

Earthquakes which happened May–August 2004 and are taken into account in the present work:

month	day	lat. N	long. E	h	М	R	ΔL
5	18	52.9	169.1	39	5.0	130	-20
5	23	51.7	159.0	48	4.7	160	+40
5	28	51.4	159.9	40	4.7	210	+100
6	12	53.3	160.4	42	4.2	150	+80
6	13	53.7	160.8	34	4.8	180	+60
6	18	53.1	160.3	38	4.2	140	+70
6	27	52.2	160.4	35	5.0	170	+20
7	3	53.0	160.7	32	4.5	160	+70
7	16	40.0	156.6	18	5.6	370	+100
7	26	53.6	160.8	40	4.9	180	+40
8	4	52.1	159.9	8	5.8	140	-190
8	5	52.3	159.9	0	4.2	140	+70
8	6	52.1	160.0	25	4.3	150	+80
8	14	53.3	160.6	33	4.2	160	+90
8	16	53.3	160.6	40	4.4	160	+80
8	30	49.4	157.4	40	6.0	400	0

In the works by Liperovsky et al. (2000, 2005) and Silina et al. (2001), it is shown that 1–3 days before an earthquake the probability of the observation of diffusivity of the Es-layer, that means of Es-spread, increases. Thus, in the present work the days (-2, -1) before an earthquake and the day of the earthquake (0 day) are taken to be the "seismoactive" ones. The remaining days are considered to be "background" ones. Further, for all 37 experiments, the number of Es-spread observations is found separately for the "seismoactive" and "background" times. Such an approach makes it possible to find out the day time at which Es-spread caused by earthquake preparation processes is observable.

3 Observational results

In case of the studied earthquakes, the average occurrence probability of Es-spread during "seimoactive nights" amounts to 0.24, and on background days it equals 0.16. Investigating the time of the Es-spread occurrence, for every

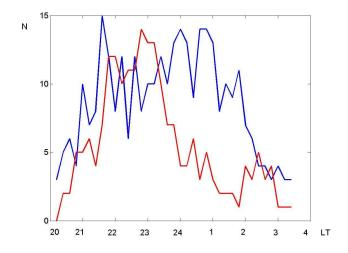


Fig. 1. Number of Es-spread observations as function of the local time LT for "background" days (blue) and "seismoactive" (-2,-1,0) days (red).

hour of the day, the total number of observed Es-spread effects is determined. As result it is found that at seismo-active days, a distinct maximum of the number of Es-spread phenomena appears two hours before midnight. In Fig. 1, the number of Es-spread observations is presented as function of the local time for "background" and "seismoactive" days separately.

The seismo-active time interval of the two hours before midnight is in agreement with the results of the observation of ULF-fields connected with earthquakes (Molchanov et al., 2004, 2005). By Molchanov et al. (2004, 2005) ULF variations of the magnetic field are found in the frequency region of 0.05–0.2 Hz. The authors of the present work suggest that the increase of the Es-spread phenomena before earthquakes is caused by an enhanced activity of acoustic pulses with frequencies of the order of 0.05 Hz, which propagate from the region of earthquake preparation up into the atmosphere and ionosphere. It might be possible that both the acoustic pulses and the ULF variations are caused by the same reason. It should be underlined that an increase of the number of Es-spread effects was not found for the earthquakes appearing during the time of solar activity maximum 1988–1989 (Liperovsky et al., 2005). Thus one may conclude that the dissipation of the acoustic pulses at solar activity maximum increases so strongly, that before the earthquakes a remarkable modification of the turbulization of the sporadic Es-layer is not possible. Thus, the reliability of the here obtained increase of the Es-spread phenomena before earthquakes has to be estimated.

To neglect high-frequency noise, the number of Es-spread observations is found for every hour (using 4 consecutive ionogrammes obtained every 15 min, that means together within one hour) for the (-2,-1,0) days and the "background" days separately. Further, the obtained nine values

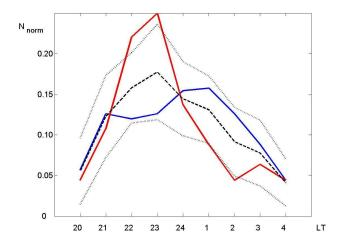


Fig. 2. Normalized number of Es-spread observations as function of local time LT. The red line shows "seismoactive" days, the dashed line describes model results for virtual earthquakes, the dotted lines gives the interval $\pm 2\sigma$, and the blue line presents "background" days.

are normalized by their sum. As result the numbers N_{norm} are found, which are presented in Fig. 2 as function of the local time.

Now, one has to investigate if the obtained seismoionospheric effect is casual or not. To answer this question, one has to calculate the probability P_{casual} that the effect is casual. If this probability is small enough, e.g. $P_{\text{casual}} < 0.05$, then the effect is not casual with probability $P=1-P_{\text{casual}} > 0.95$. In such a case the effect may be treated as a seismoionospheric one.

To evaluate P_{casual} , here a study of the variations of the ionospheric parameter $N_{norm}(t)$ is performed using a random background process model. The random background process is constructed to check, if the variations of $N_{\text{norm,virtual}}(t)$ found with the help of a set of "virtual events" (the number of "virtual" events must be equal to the number of real earthquakes) is of less amplitude than $N_{\text{norm}}(t)$ obtained for the real events. Therefore k=200series of events are constructed. In each series of events the days of the earthquakes are chosen by a random number generator. Thus, an $N_{\text{norm,virtual}}(t)$ is found for each set of "virtual" events. For every hour of local time (LT), e.g. 2 or 23, $N_{\text{norm,virtual}}(t)$ possesses a Gaussian distribution. Thus it is possible to determine the standard deviation $\hat{N}_{norm,virtual}(t)$ and the reliability $\sigma(t)$ for each of the hours for all k=200 sets. The number 200 was chosen for k as for such large k-values, $\hat{N}_{norm,virtual}(t)$ and $\sigma(t)$ do not depend on k and may be calculated with proper accuracy. Then, for each hour separately, $N_{\text{norm}}(t)$ of the real earthquakes is compared with the variations of $N_{\text{norm,virtual}}(t)$ using $\hat{N}_{\text{norm,virtual}}(t) \pm 2\sigma(t)$. In Fig. 2, $\hat{N}_{\text{norm,virtual}}(t)$ (dashed line) and $\hat{N}_{norm, virtual}(t) \pm 2\sigma(t)$ (dotted lines) are presented,

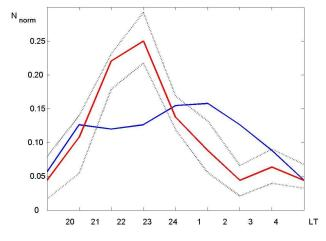


Fig. 3. Normalized number of Es-spread observations as function of the local time LT. The red line shows "seismoactive" days, the dotted lines gives the interval $\pm 2\sigma$, and the blue line presents "background" days.

and it is to be seen that $N_{\text{norm}}(t)$ exceeds $\pm 2\sigma$ in the vicinity of 22:00 LT–23:00 LT. Hence, the increase of the Es-spread occurrence is not casual with a probability *P* larger than 0.95.

To estimate the stability of the phenomenon, the interval of reliability 2σ is also calculated for the real earthquakes (Fig. 3). To do so, from the 16 analysed earthquakes 2/3 are taken randomly (i.e. 10 events). This procedure is done 200 times, and for every of the 200 sets of 10 earthquakes the normalized number of observations of Es-spread during the days (-2,-1,0) is determined. Further, for the 200 sets of normalized values, the mean values and the interval of reliability are calculated. The interval of reliability of the real earthquakes is smaller that the interval of reliability of the mean value of the normalized number of $\sqrt{3/2}$. The curve of the mean value of the normalized number of Es-spread observations for the 200 series of 10 earthquakes and the curve for the real 16 earthquakes are situated rather narrow. That means, the obtained phenomenon is stable.

4 Conclusions

Analysing Es-spread phenomena of the ionograms of the vertical sounding station Paratunka (Kamchatka) it is shown that 1–2 days before earthquakes, even before rather weak ones, the turbulization of the plasma of sporadic Es-layers increases. Thus the number of Es-spread phenomena increases. The maximum growth of the number of Es-spread phenomena before earthquakes is obtained two hours before midnight. The authors assume that pre-seismic Es-spread takes place if the magnitude M of the earthquake and the distance between the epicenter and the vertical sounding station L are connected by the relation $L - \exp(M) < 100$ km. Further they suggest that pre-seismic Es-spread is caused by an enhanced activity of acoustic pulses with frequencies less than 0.05 Hz (i.e. with periods of more than 20 s and up to a few minutes), which propagate from the region of earthquake preparation up into the atmosphere and ionosphere.

Acknowledgements. The authors kindly thank M. Rodkin and a second referee for valuable discussions and remarks.

Edited by: P. F. Biagi

Reviewed by: M. Rodkin and another referee

References

- Bowman, G. G.: Some aspects of middle-latitude spread Es and its relationship with spreadF, Planet. Space Sci., 33(9), 1081–1089, 1985.
- Dobrovolsky, I. R., Zubkov, S. I., and Myachkin, V. I.: Estimation of the size of earthquake preparation zones, Pageoph., 117, 1025–1044, 1985.
- Liperovsky, V. A., Pokhotelov, O. A., Liperovskaya, E. V., Parrot, M., Meister, C.-V., and Alimov, A.: Modification of sporadic E-layers caused by seismic activity, Surveys Geophys., 21, 449– 486, 2000.

- Liperovsky, V. A., Meister, C.-V., Liperovskaya, E. V., Vasil'eva, N. E., and Alimov, O.: On Es-spread effects in the ionosphere before earthquakes, Nat. Hazards Earth Syst. Sci., 5, 59–62, 2005, http://www.nat-hazards-earth-syst-sci.net/5/59/2005/.
- Molchanov, O. A., Schekotov, A. Yu., Fedorov, E. N., Belyaev, G. G., Solovieva, M., and Hayakawa, M.: Preseismic ULF effect and possible interpretation, Ann. Geophys., 47(1), 121–133, 2004
- Molchanov, O., Schekotov, A., Solovieva, M., Fedorov, E., Gladyshev, V., Gordeev, E., Chebrov, V., Saltykov, D., Sinitsin, V. I., Hattori, K., and Hayakawa, M.: Near-seismic effects in ULF fields and seismo-acoustic emission: statistics and explanation, Nat. Hazards Earth Syst. Sci., 5, 1–10, 2005, http://www.nat-hazards-earth-syst-sci.net/5/1/2005/.
- Pulinets, S. A. and Boyarchuk, K. A.: Ionospheric precursors of earthquakes, Springer, Berlin and Heidelberg, 2004.
- Silina, A. S., Liperovskaya, E. V., Liperovsky, V. A., and Meister, C.-V.: Ionospheric phenomena before strong earthquakes, Nat. Hazards Earth Syst. Sci., 1, 1–6, 2001,

http://www.nat-hazards-earth-syst-sci.net/1/1/2001/.

Whitehead, J. D.: Recent work on mid-latitude and equatorial sporadic-E, J. Atmos. Terr. Phys., 51(5), 401–424, 1989.